
HOW TO GET GOOD AT FINGERSTYLE BLUES








FUNDAMENTAL










YOU GOT TO MOVE



EMBELLISHED










THE HORIZONTAL 3-STEP

1. Isolate The Bass





YOU GOT TO MOVE




THE HORIZONTAL 3-STEP

2. Isolate The Melody









YOU GOT TO MOVE



THE HORIZONTAL 3-STEP


3. Putting It Together








VAMP











SHOUT CHORUS












SOLO

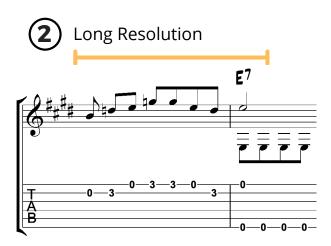






RESOLUTIONS



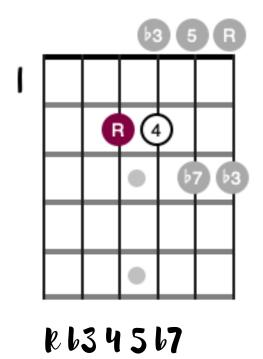


YOU GOT TO MOVE

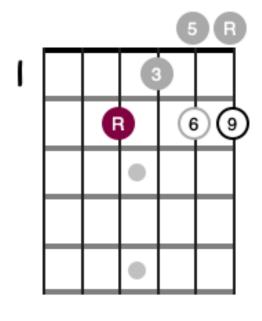


SCALE CHOICES

E Minor Pentatonic



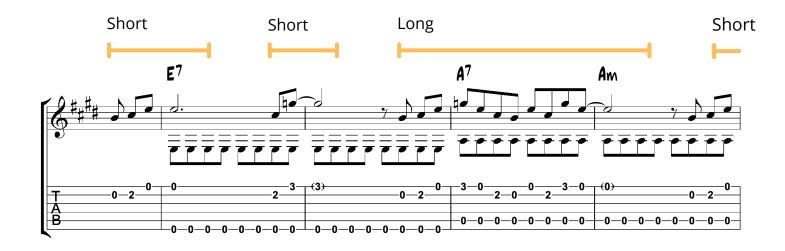
E Major Pentatonic

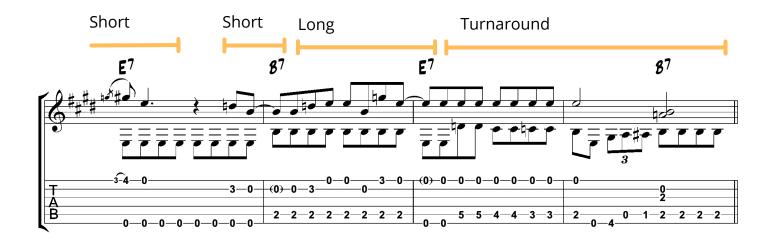


k2356



IMPROVISATION: CREATING A SOLO







ARRANGING: CREATING A SHOUT CHORUS

